WAY2WEALTH

Research Desk

Banks

LTP*: ₹87.80

MCAP:₹799.12bn

HOLD

21-Feb-25

Date	Report / Update	Report Price (₹)	Buy Range (₹)	Target Price (₹)
21-Feb-24	Quick Insight	113.40	94 – 98	115 – 118
14-May-24	Q4FY24	109.87		
31-Jul-24	Q1FY25	115.70		
07-Nov-24	Q2FY25	105.00		

^{*} Report price adjusted to split (1:5) WEF 15-May-24



Canara Bank Ltd.

Q3FY25 Quarterly Result Highlight

Canara Bank Ltd. posted resilient performance in Q3FY25 with healthy PAT growth, aided by higher other income offsetting soft growth in net interest income. During the quarter, interest income grew by +8%YoY/ +2%QoQ to ₹303bn while interest expense rose at higher pace of +14%YoY/ +4% QoQ to ₹212bn. Resultantly, Net Interest Income stood ₹91bn moderating -3%YoY/ -2%QoQ with Net Interest Margin contracting -19bps YoY/ -5bps QoQ to 2.8%. Gross advances for the quarter stood at ₹10,497bn, up +10% YoY/ +4% QoQ, while Deposits grew at +8% YoY/ +2% QoQ to ₹13,695bn. Other income for the quarter came elevated at ₹58bn up +35% YoY/+16% QoQ. Rise in operating expenses at ₹26bn up +11% YoY/+16% QoQ was well covered by marginal increase in employee expenses to ₹24bn. Core profit thus came at ₹78bn, up +15% YoY/ +2% QoQ. Provisions remained were elevated at ₹24bn, up +26% YoY/ +7% QoQ, leading to PAT of ₹41bn, +12% YoY/ +2% QoQ.

- Assets Under Management Global gross advances grew +10%YoY / +4%QoQ to ₹10,497bn, driven by +35%YoY / +7%QoQ growth in RAM credit to ₹5,958bn, (comprising 57% of loans) while corporate lending grew by +8%YoY /+4%QoQ to ₹4,539bn. During the quarter, retail loans surged by +30%YoY /+7%QoQ to ₹2,081bn. Deposits rose +8% YoY / +2% QoQ to ₹13,695bn, with term deposits rising +10%YoY /+3% QoQ at ₹8,802bn. CASA deposits witnessed soft growth at +2%YoY/ -3% QoQ to ₹3,772bn, with CASA ratio moderating ~120bps to 27.5%.
- Asset Quality Asset quality showed further improvement in Q3FY25, with GNPA declining -105bpsYoY/ -39bpsQoQ to 3.3% while NNPA fell -43bpsYoY/ -10bps QoQ to 0.9%, respectively. Credit cost for the quarter came at 0.9% and was maintained below 1%. Management expects recovery of ~₹5-6bn in Q4FY25e, largely from two accounts.
- ➤ Net Interest Margin The bank's NIM contracted by -5bpsQoQ (-19bpsYoY) to 2.83%. In this quarter, treasury income generated through overnight market, or the call money market was muted as the bank utilized its excess liquidity provisions to garner low-cost credit growth. Margin pressure is expected to persist in the near term as deposit costs may remain elevated.
- ➤ Concall Highlights 1) Management expects ₹5-6bn of NPA recovery in Q4FY25, primarily led by two accounts. 2) Bank has started divestment process in two subsidiaries in Canara Robecco and Canara HSBC Life Insurance. 3) Management guidance to achieve credit growth ~10% for FY25 remains intact. 4) In a quest to improve deposit base and cater to HNI customers, the bank has launched Canara Crest. 5) Looking to open new branches in North India to garner CASA accounts.

Outlook and View

Canara Bank posted a **resilient Q3FY25 performance**, with higher other income offsetting **muted NII growth aiding bottom-line profitability**. Loan growth guidance remained intact while deposit growth was slightly on weak side, however, it was largely in line with the industry trends. Management utilized excess liquidity provision to raise low-cost funds which would help in maintaining cost of funds going forward. Several initiatives are being undertaken such as key focus on HNI clients, branch expansion to garner CASA deposits, etc. which would help in improving business growth momentum going forward. We remain constructive on bank's long-term prospects given stable asset quality despite industry wide headwinds in unsecured retail portfolio. We **maintain HOLD rating**, on CANARA current trading at **0.7x FY26e P/B**.

Important Data	
Nifty	22,913
Sensex	75,735
Key Stock Data	
LTP* (₹)	87.80
Market Cap (₹ bn)	799.12
52W High/Low	129/87.8
Number of Equity shares (crs)	907.07
Daily Vol. (3M NSE Avg.)	2.3084Cr
BSE Code	532483
NSE Code	CANBK
Bloomberg Code	CBK:IN
	LTP* as on 20th Feb 25

Shareholding Pattern (%) – Dec'24				
62.9				
11.1				
11.7				
14.2				
	11.1 11.7			

Financials							
Particulars (₹bn)	FY24	FY25E	FY26E				
Net Int. Inc.	366	377	420				
Ner Int. Mar.	3.0%	2.8%	2.8%				
Op. Expenses	261	286	303				
Core Profit	294	317	335				
Provisions	97	95	105				
PBT	197	222	230				
Tax	52	57	59				
PAT	146	165	171				
EPS (₹)	16	18	19				
BV (₹)	96	115	133				
P/E	5.5	4.8	4.6				
P/BV	0.9	0.8	0.7				

Source: Company, Way2Wealth Research

Relative Performance							
Return(%) 1Yr 3Yr 5Yr							
Canara Bank	-25%	101%	205%				
Nifty50	3%	32%	89%				
Sensex	4%	31%	83%				

Source: Company, Way2Wealth Research

91-22-4019 2908	
prasadhase@way2wealth.com	
Prasad Hase	



Banks LTP*: ₹87.80

MCAP:₹799.12bn

HOLD

Research Desk **21-Feb-25**

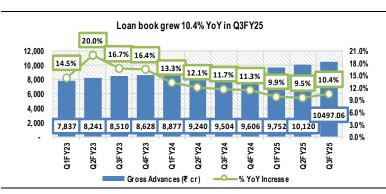
WAY2WEALTH

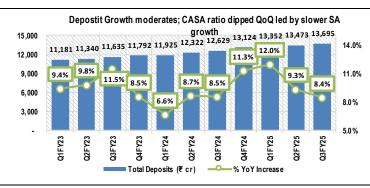
Advance Mix (₹bn)	Q3FY25	Q3FY24	% YoY Chng	Q2FY25	% QoQ Chng
RAM Credit	2081	1536	35%	1946	7%
% RAM Credit	2438	2425	1%	2429	0%
Corp. & Others	1439	1343	7%	1391	3%
Domestic Gross Advances	5958	5304	12%	5766	3%
Global Gross Advances	57%	56%		57%	
Corp. & Others	4539	4200	8%	4354	4%
Domestic Gross Advances	9876	9015	10%	9541	4%
Global Gross Advances	10497	9504	10%	10120	4%

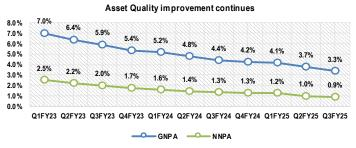
Deposit Mix (₹bn)	Q3FY25	Q3FY24	% YoY Chng	Q2FY25	% QoQ Chng
Saving Deposits	3,297	3,240	2%	3,407	-3%
Current Deposits	475	452	5%	466	2%
CASA Deposits	3,772	3,693	2%	3,873	-3%
CASA Ratio	30.0%	31.6%		31.3%	
Term Deposits	8,802	7,976	10%	8,514	3%
Retail Term Deposits	5,213	4,905	6%	5,134	2%
Retail Mix	59.2%	61.5%		60.3%	
Total Domestic Deposit	12,574	11,668	8%	12,387	2%
Overall Deposits	13,695	12,629	8%	13,473	2%_

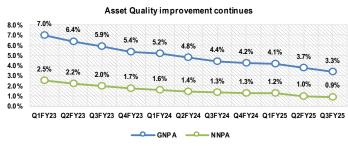
Source: Company, Way2Wealth Research

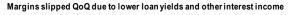
Financials in Chart

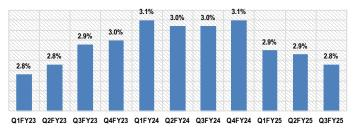


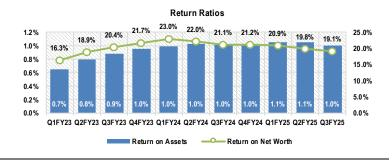












Source: Company, Way2Wealth Research







Banks

LTP*: ₹87.80

MCAP :₹799.12bn

HOLD

21-Feb-25

Quarterly Financials								
								(₹b
Particulars	Q3FY25	Q3FY24	% YoY Chng	Q2FY25	% QoQ Chng	9MFY25	9MFY24	% YoY Chng
Interest / Discount on advances / bills	224	199	13%	218	3%	650	573	13%
Income on investments	62	58	7%	61	2%	183	168	9%
Interest on balances with RBI & other banks	11	10	12%	11	-4%	33	32	1%
Others	6	14	-57%	8	-24%	22	26	-15%
Interest earned	303	280	8%	297	2%	888	799	11%
Interest expnesed	212	186	14%	204	4%	611	529	16%
Net Interest Income	91	94	-3%	93	-2%	276	270	2%
Other income	58	43	35%	50	16%	161	137	17%
Total income	150	137	9%	143	5%	437	407	7%
Employees Cost	45	45	-1%	44	3%	131	120	9%
Other operating E x penses	26	24	11%	23	16%	76	67	12%
Total Operating Expenses	71	69	3%	66	7%	206	187	10%
Core Profit	78	68	15%	77	2%	231	220	5%
Provisions and Contingencles	24	19	26%	23	7%	69	72	-4%
Profit Before Tax	54	49	11%	54	1%	162	148	9%
Tax Expense	13	13	7%	14	-4%	42	40	4%
Profit After Tax	41	37	12%	40	2%	120	108	11%
EPS	4.5	4.0	12%	4.4	2%	13.3	11.9	11%

Source: Company, Way2Wealth

		Financials					
							(₹bn)
Profit and Loss Statement	FY20	FY22	FY23	FY24	FY25E	FY26E	FY24-26E CAGR
Interest / Discount on advances / bills	504	499	614	782	860	930	
Income on investments	169	170	195	227	243	255	
Interest on balances with RBI & other banks	19	22	30	42	60	80	
Others	1	4	6	36	25	30	
Interest earned	693	694	844	1087	1189	1295	9%
Interest expnesed	452	430	530	721	812	875	10%
Net Interest Income	241	264	314	366	377	420	7%
Other income	149	165	188	190	226	219	
Total income	390	429	502	555	603	639	7%
Employees Cost	128	127	137	164	179	187	
Other operating E x penses	66	71	87	97	107	117	
Total Operating Expenses	193	198	225	261	286	303	8%
Core Profit	197	231	277	294	317	335	7%
Provisions and Contingencles	160	128	135	97	95	105	
Profit Before Tax	37	103	142	197	222	230	8%
Tax Expense	11	33	36	52	57	59	
Profit After Tax	26	70	106	146	165	171	8%
Exceptional Item	0	14	0	0	0	0	
Reported PAT	26	57	106	146	165	171	8%
EPS	3	6	12	16	18	19	

Source: Company, Way2Wealth





HOLD

21-Feb-25

Disclaimer

Analyst Certification: I, Prasad Hase, the research analyst and author of this report, hereby certify that the views expressed in this research report accurately reflect our personal views about the subject securities, issuers, products, sectors or industries. It is also certified that no part of the compensation of the analyst(s) was, is, or will be directly or indirectly related to the inclusion of specific recommendations or views in this research. The analyst(s), principally responsible for the preparation of this research report, receives compensation based on overall revenues of the company (Way2Wealth Brokers Private Limited, hereinafter referred to as Way2Wealth) and has taken reasonable care to achieve and maintain independence and objectivity in making any recommendations.

MCAP:₹799.12bn

It is confirmed that Prasad Hase, the author of this report has not received any compensation from the companies mentioned in the report in the preceding 12 months. Our research professionals are paid in part based on the profitability of Way2Wealth, which include earnings from other business. Neither Way2Wealth nor its directors, employees, agents or representatives shall be liable for any damages whether direct or indirect, incidental, special or consequential including lost revenue or lost profits that may arise from or in connection with the use of the information contained in this report.

This report is for the personal information of the authorized recipient and does not construe to be any investment, legal or taxation advice to you. Way2Wealth is not soliciting any action based upon it. Nothing in this research shall be construed as a solicitation to buy or sell any security or product, or to engage in or refrain from engaging in any such transaction. The contents of this material are general and are neither comprehensive nor appropriate for every individual and are solely for the informational purposes of the readers. This material does not take into account the specific objectives, financial situation or needs of an individual/s or a Corporate/s or any entity/s.

This research has been prepared for the general use of the clients of the Way2Wealth and must not be copied, either in whole or in part, or distributed or redistributed to any other person in any form. If you are not the intended recipient, you must not use or disclose the information in this research in any way. Though disseminated to all the customers simultaneously, not all customers may receive this report at the same time. Way2Wealth will not treat recipients as customers by virtue of their receiving this report. The distribution of this document in other jurisdictions may be restricted by the law applicable in the relevant jurisdictions and persons into whose possession this document comes should inform themselves about, and observe any such restrictions.

The report is based upon information obtained from sources believed to be reliable, but we do not make any representation or warranty that it is accurate, complete or up to date and it should not be relied upon as such. Way2Wealth or any of its affiliates or employees makes no warranties, either express or implied of any kind regarding any matter pertaining to this report, including, but not limited to warranties of suitability, fitness for a particular purpose, accuracy, timeliness, completeness or non-infringement. We accept no obligation to correct or update the information or opinions in it. Way2Wealth or any of its affiliates or employees shall not be in any way responsible for any loss or damage that may arise to any person from any inadvertent error in the information contained in this report. The recipients of this report should rely on their own investigations. In no event shall Way2Wealth be liable for any damages of any kind, including, but not limited to, indirect, special, incidental, consequential, punitive, lost profits, or lost opportunity, whether or not Way2Wealth has advised of the possibility of such damages.

This material contains statements that are forward-looking; such statements are based upon the current beliefs and expectations and are subject to significant risks and uncertainties. Actual results may differ from those set forth in the forward-looking statements. These uncertainties include but are not limited to: the risk of adverse movements or volatility in the securities markets or in interest or foreign exchange rates or indices; adverse impact from an economic slowdown; downturn in domestic or foreign securities and trading conditions or markets; increased competition; unfavorable political and diplomatic developments; change in the governmental or regulatory policies; failure of a corporate event and such others. This is not an offer to buy or sell or a solicitation of an offer to buy or sell any security or instrument or to participate in any particular trading strategy. No part of this material may be copied or duplicated in any form by any means or redistributed without the written consent of Way2Wealth. In no event shall any reader publish, retransmit, redistribute or otherwise reproduce any information provided by Way2Wealth in any format to anyone. Way2Wealth and its affiliates, officers, directors and employees including persons involved in the preparation or issuance of this report may from time to time have interest in securities / positions, financial or otherwise in the securities related to the information contained in this report.

To enhance transparency, Way2Wealth has incorporated a Disclosure of Interest Statement in this document. This should, however, not be treated as endorsement of the views expressed in the report.

Disclosure of Interest Statement: Canara Bank Ltd. as on 21 February 2025

Name of the Security	Canara Bank Ltd.
Name of the analyst	Prasad Hase
Analysts' ownership of any stock related to the information contained	NIL
Financial Interest Analyst:	No
Analyst's Relative : Yes / No	No No
Analyst's Associate/Firm : Yes/No	112
,	No
Conflict of Interest	No
Receipt of Compensation	No
Way2Wealth ownership of any stock related to the information contained	NIL
Broking relationship with company covered	NIL
Investment Banking relationship with company covered	NIL

This information is subject to change without any prior notice. Way2Wealth reserves at its absolute discretion the right to make or refrain from making modifications and alterations to this statement from time to time. Nevertheless, Way2Wealth is committed to providing independent and transparent recommendations to its clients, and would be happy to provide information in response to specific client queries.

Investment in securities market are subject to market risks. Read all the related documents carefully before investing.

Registration granted by SEBI, membership of BASL (in case of IAs) and certification from NISM in no way guarantee performance of the intermediary or provide any assurance of returns to investors.

